ブチルアルデヒドのラットを用いた 吸入によるがん原性試験報告書

試験番号:0914

FIGURES

FIGURES

FIGURE 1	BUTYRALDEHYDE VAPOR GENERATION AND INHALATION EXPOSURE SYSTEM IN THE 2-YEAR INHALATION CARCINOGENICITY STUDY
FIGURE 2	SURVIVAL ANIMAL RATE OF MALE RATS IN THE 2-YEAR INHALATION CARCINOGENICITY STUDY OF BUTYRALDEHYDE
FIGURE 3	SURVIVAL ANIMAL RATE OF FEMALE RATS IN THE 2-YEAR INHALATION CARCINOGENICITY STUDY OF BUTYRALDEHYDE
FIGURE 4	BODY WEIGHT CHANGES OF MALE RATS IN THE 2-YEAR INHALATION CARCINOGENICITY STUDY OF BUTYRALDEHYDE
FIGURE 5	BODY WEIGHT CHANGES OF FEMALE RATS IN THE 2-YEAR INHALATION CARCINOGENICITY STUDY OF BUTYRALDEHYDE
FIGURE 6	FOOD CONSUMPTION CHANGES OF MALE RATS IN THE 2-YEAR INHALATION CARCINOGENICITY STUDY OF BUTYRALDEHYDE
FIGURE 7	FOOD CONSUMPTION CHANGES OF FEMALE RATS IN THE 2-YEAR INHALATION CARCINOGENICITY STUDY OF BUTYRALDEHYDE

FIGURE 1 BUTYRALDEHYDE VAPOR GENERATION AND INHALATION EXPOSURE SYSTEM

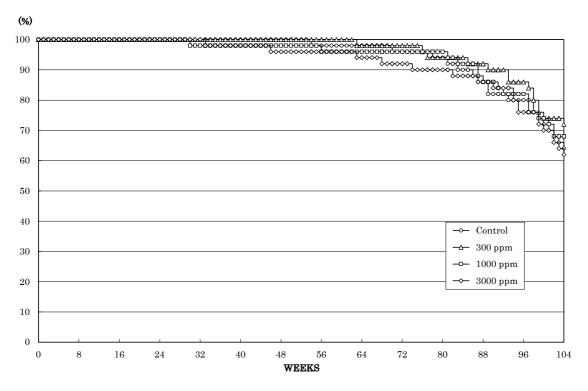


FIGURE 2 SURVIVAL ANIMAL RATE OF MALE RATS IN THE 2-YEAR INHALATION CARCINOGENICITY STUDY OF BUTYRALDEHYDE

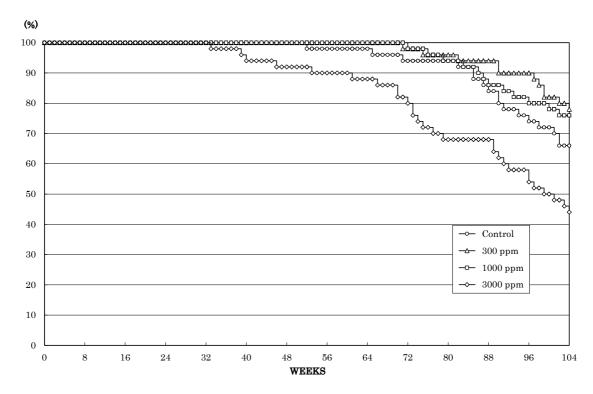


FIGURE 3 SURVIVAL ANIMAL RATE OF FEMALE RATS IN THE 2-YEAR INHALATION CARCINOGENICITY STUDY OF BUTYRALDEHYDE

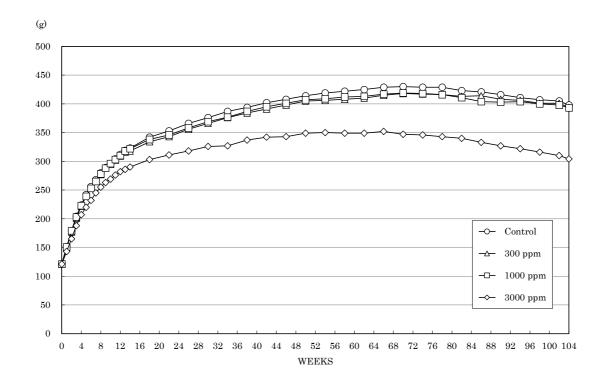


FIGURE 4 BODY WEIGHT CHANGES OF MALE RATS IN THE 2-YEAR INHALATION CARCINOGENICITY STUDY OF BUTYRALDEHYDE

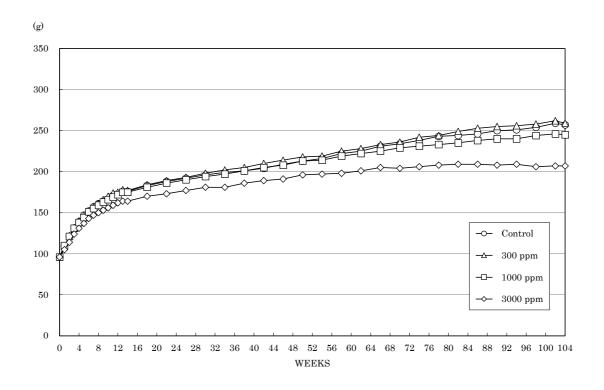


FIGURE 5 BODY WEIGHT CHANGES OF FEMALE RATS IN THE 2-YEAR INHALATION CARCINOGENICITY STUDY OF BUTYRALDEHYDE

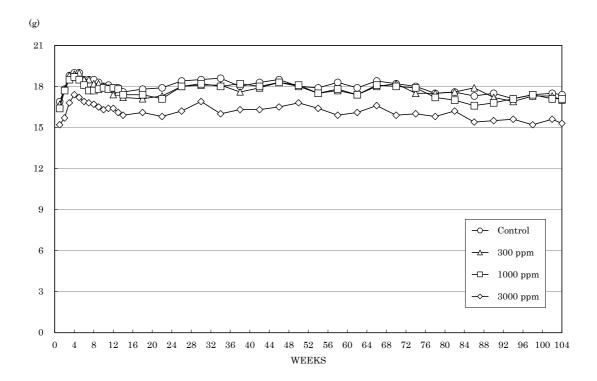


FIGURE 6 FOOD CONSUMPTION CHANGES OF MALE RATS IN THE 2-YEAR INHALATION CARCINOGENICITY STUDY OF BUTYRALDEHYDE

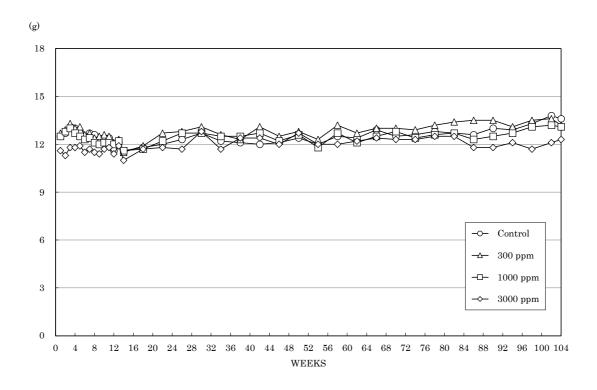


FIGURE 7 FOOD CONSUMPTION CHANGES OF FEMALE RATS IN THE 2-YEAR INHALATION CARCINOGENICITY STUDY OF BUTYRALDEHYDE