ブチルアルデヒドのラットを用いた 吸入による 13 週間毒性試験報告書

試験番号:0897

FIGURES

FIGURES

- FIGURE 1 BUTYRALDEHYDE AEROSOL GENERATION AND INHALATION EXPOSURE SYSTEM
- FIGURE 2 BODY WEIGHT CHANGES OF MALE RATS IN THE 13-WEEK INHALATION STUDY OF BUTYRALDEHYDE
- FIGURE 3 BODY WEIGHT CHANGES OF FEMALE RATS IN THE 13-WEEK INHALATION STUDY OF BUTYRALDEHYDE
- FIGURE 4 FOOD CONSUMPTION CHANGES OF MALE RATS IN THE 13-WEEK INHALATION STUDY OF BUTYRALDEHYDE
- FIGURE 5 FOOD CONSUMPTION CHANGES OF FEMALE RATS IN THE 13-WEEK INHALATION STUDY OF BUTYRALDEHYDE

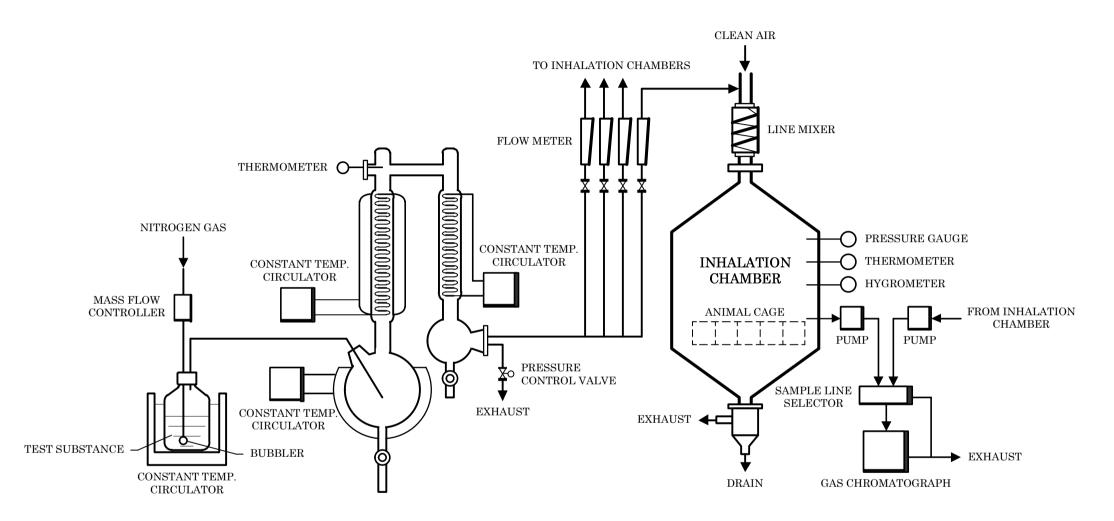


FIGURE 1 BUTYRALDEHYDE VAPOR GENERATION SYSTEM AND INHALATION SYSTEM

(Study No. 0897)

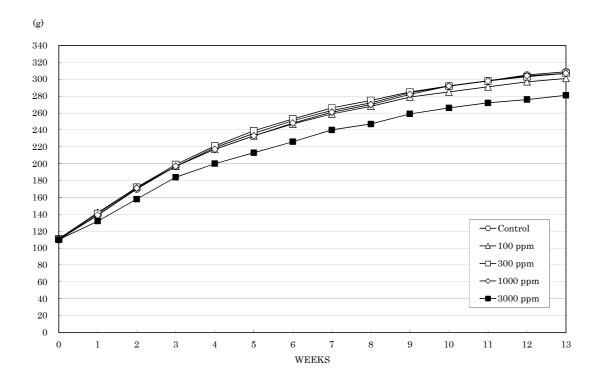


FIGURE 2 BODY WEIGHT CHANGES OF MALE MICE IN THE 13-WEEK INHALATION STUDY OF BUTYRALDEHYDE

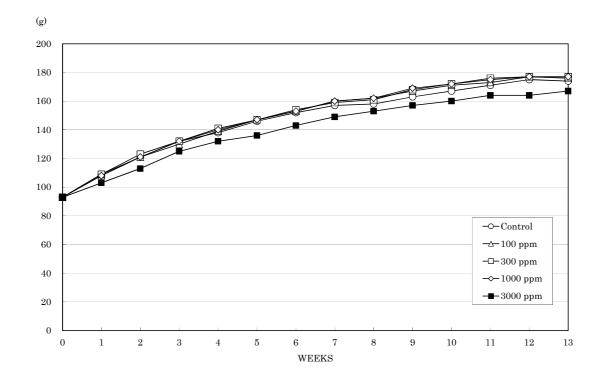


FIGURE 3 BODY WEIGHT CHANGES OF FEMALE MICE IN THE 13-WEEK INHALATION STUDY OF BUTYRALDEHYDE

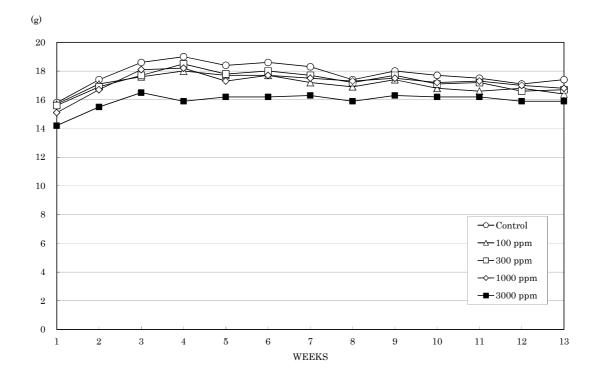


FIGURE 4 FOOD CONSUMPTION CHANGES OF MALE MICE IN THE 13-WEEK INHALATION STUDY OF BUTYRALDEHYDE

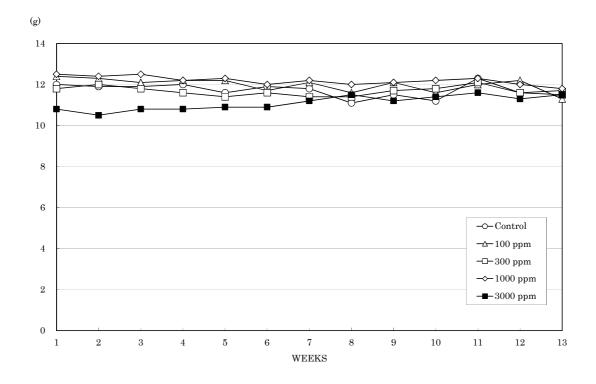


FIGURE 5 FOOD CONSUMPTION CHANGES OF FEMALE MICE IN THE 13-WEEK INHALATION STUDY OF BUTYRALDEHYDE